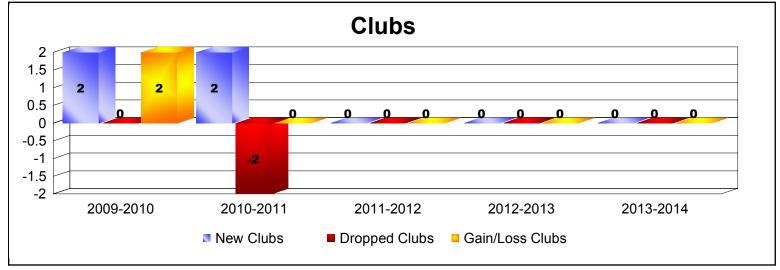
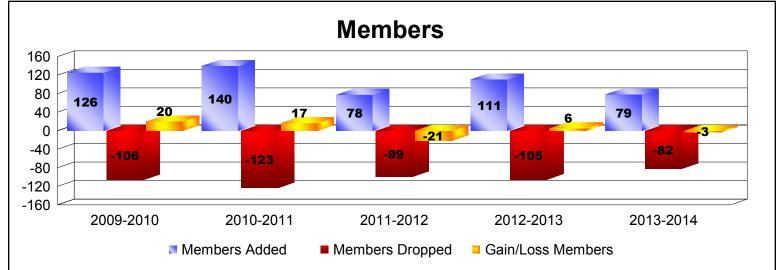
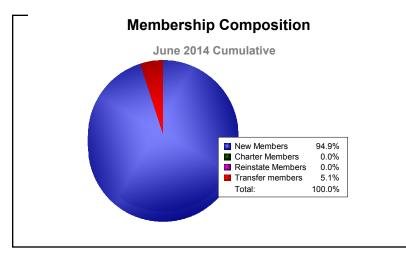
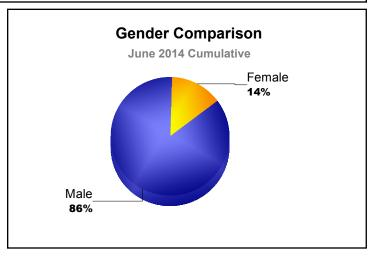
District 1110S As of June 2014 Cumulative

Year	New Clubs	Dropped Clubs	Gain/ Loss Clubs	New Members	Charter Members	Reinstate Members	Transfer Members	Total Member Added	Total Members Dropped	Gain/ Loss Members
2009-2010	2	0	2	66	57	1	2	126	-106	20
2010-2011	2	-2	0	91	41	1	7	140	-123	17
2011-2012	0	0	0	73	0	1	4	78	-99	-21
2012-2013	0	0	0	102	0	0	9	111	-105	6
2013-2014	0	0	0	75	0	0	4	79	-82	-3
Average	1	0	0	81	20	1	5	107	-103	4









MBR0065 Page 1 of 1 9/2/2014 12:29:51PM